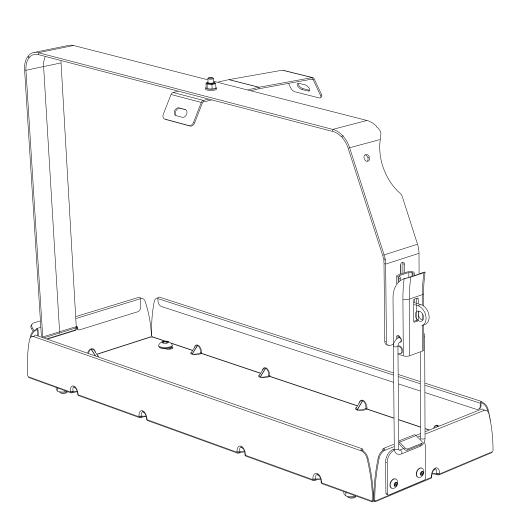


SINGLE JERRY CAN HOLDER







READ ME!

Thank you for purchasing a Front Runner Single Jerry Can Holder.

Before you start, take a moment to familiarize yourself with the Fitting Instructions and the components received.

Refer to Page 2 for a list of all the components, quantities and tools required.

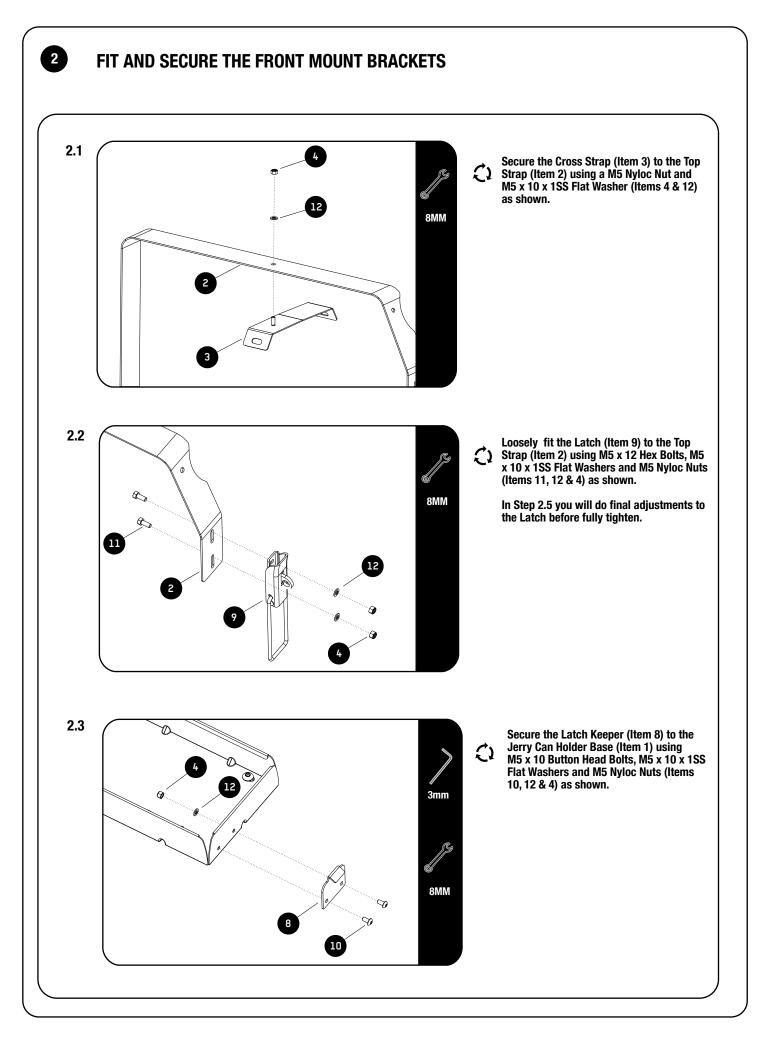
IMPORTANT WARNING! 🖄

IT IS CRITICAL THAT ALL FRONT RUNNER PRODUCTS BE PROPERLY AND SECURELY ASSEMBLED AND ATTACHED TO YOUR VEHICLE. IMPROPER ATTACHMENT COULD RESULT IN AN AUTOMOBILE ACCIDENT, AND COULD CAUSE SERIOUS BODILY INJURY OR DEATH. YOU ARE RESPONSIBLE FOR ASSEMBLING AND SECURING ALL FRONT RUNNER PRODUCTS TO YOUR VEHICLE. CHECKING THE ATTACHMENTS PRIOR TO USE, AND PERIODICALLY INSPECTING THE PRODUCTS FOR ADJUSTMENT, WEAR AND DAMAGE. THEREFORE YOU MUST READ AND UNDERSTAND ALL OF THE INSTRUCTIONS AND PRECAUTIONS SUPPLIED WITH YOUR FRONT RUNNER PRODUCT PRIOR TO INSTALLATION OR USE. IF YOU DO NOT UNDERSTAND ALL OF THE INSTRUCTIONS AND CAUTIONS, OR IF YOU HAVE NO MECHANICAL EXPERIENCE AND ARE NOT THOROUGHLY FAMILIAR WITH THE INSTALLATION PROCEDURES, YOU SHOULD HAVE THE PRODUCT INSTALLED BY A PROFESSIONAL INSTALLER OR OTHER QUALIFIED PERSONNEL.

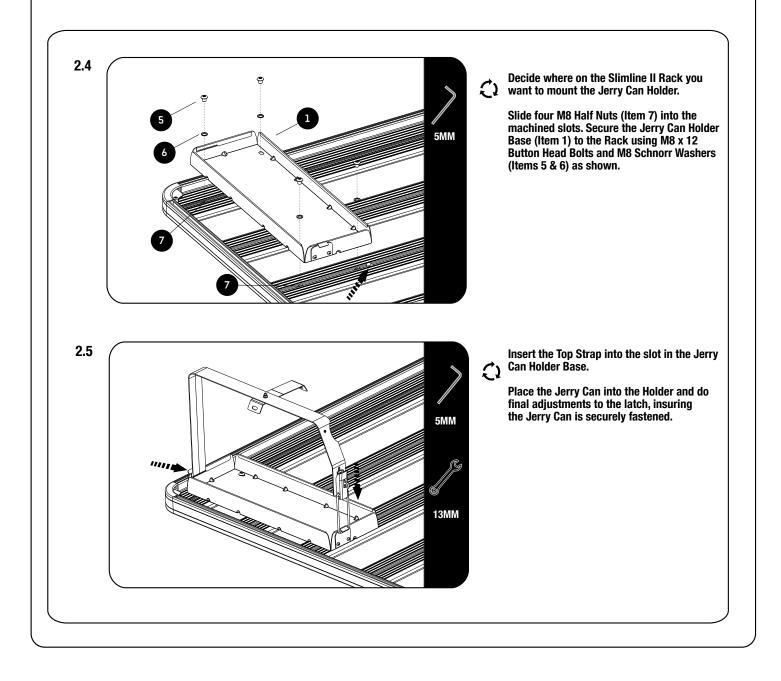
GET ORGANIZED

1

IN TH	E BOX		TOOLS NEEDED		
1 2 3 4 5 6 7 8 9 10 11 12	1 XJerry Can H1 XTop Strap1 XCross Strap5 XM5 Nyloc Ni4 XM8 x 12 But4 XM8 Schnorr4 XM8 Half Nut1 XLatch Keepo1 XLatch2 XM5 x 10 But2 XM5 x 12 Hex	ut tton Head Bolt [.] Washer t er tton Head Bolt		3mm 5mm	
FIG	JRE 1.1		4		



FIT AND SECURE THE FRONT MOUNT BRACKETS FRONT MOUNT BRACKETS



2

